TEXAS COMMUNITY COLLEGES SERVE THE STATE AT SCALE



47%

Community colleges are the **LARGEST** sector of higher education in Texas.

Institution Type	Fall 2018 Enrollment	% Of Enrollment
COMMUNITY COLLEGES	737,987	47.0%
Texas State Technical College	12,123	0.8%
Lamar State Colleges	8,023	0.5%
Public Universities	658,219	41.9%
Public Medial Institutions	25,786	1.6%
Private Institutions	129,583	8.2%

70%

Of All Freshmen & Sophomores in Higher Education



93%



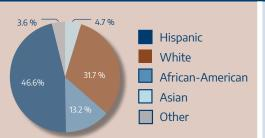
92%



Of All Dual Credit Enrollments (171,131 students)

Community Colleges Reach a **DIVERSE** and **UNDER-SERVED** Population

Enrollments Reflect the **DIVERSITY** of Texas



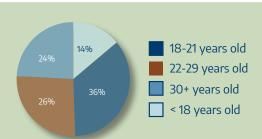
45%

Of Credentials Awarded to ECONOMICALLY DISADVANTAGED Students

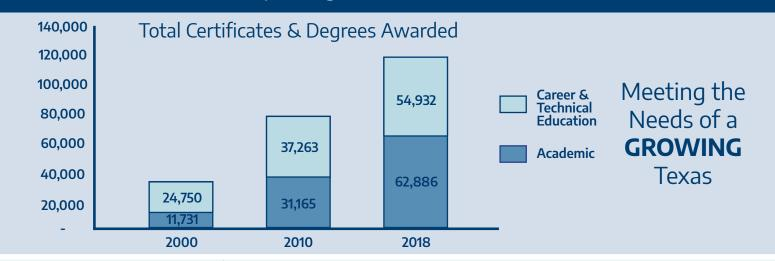
72%

Of **ALL MINORITY**Freshmen &
Sophomores in
Higher Education

Community Colleges Serve Students of **ALL AGES**



Texas Community Colleges Are **PERFORMANCE DRIVEN**



Texas Community Colleges
Provide a **PATHWAY** to the
Next Level

72%

34%

Of All FY2018 Bachelor Degree graduates had some transfer credits from a two-year college

Of All FY2018 Bachelor Degree graduates had **more than 30** transfer credit hours from a two-year college

ACCESS to Higher Education Is Our Mission

Texas Ranks 3rd in **AFFORDABILITY**

Average Tuition & Fees
Public, two-year

Rank	State	\$\$\$
1	California	\$1,262
2	New Mexico	\$1,590
		_
3	TEXAS	\$2,099
4	TEXAS Arizona	\$2,099 \$2,129

Graduates Finish with LESS DEBT

Average Graduate Debt

Institution	% with debt	Average debt
COMMUNITY COLLEGES	31%	\$16,469
Public University	59%	\$30,825

Texas Remains **ACCESSIBLE**

Debt as % of First-Year Wages for Graduates

Institution ————————————————————————————————————	Percent	
COMMUNITY COLLEGES	41%	
Public University	71%	

INFOGRAPHIC DATA SOURCE: Texas Higher Education Coordinating Board FY 2018